Bridging existing Web Modeling Languages to Model-Driven Engineering: A Metamodel for WebML

Andrea Schauerhuber* Women's Postgraduate College of Internet Technologies Vienna University of Technology Austria

schauerhuber@wit.tuwien.ac.at

Manuel Wimmer[‡] Business Informatics Group Vienna University of Technology, Austria

wimmer@big.tuwien.ac.at

Elisabeth Kapsammer Information Systems Group University of Linz, Austria

ek@ifs.uni-linz.ac.at

ABSTRACT

Metamodels are a prerequisite for model-driven engineering (MDE) in general and consequently for model-driven web engineering in particular. Various modeling languages, just as in the web engineering field, however, are not based on metamodels and standards but instead define proprietary languages rather focused on notational aspects. Thus, MDE techniques and tools can not be deployed for such languages. The WebML web modeling language is one example that does not yet rely on an explicit metamodel. Instead, it is implicitly defined within the accompanying tool in terms of a document type definition (DTD), i.e., a grammar-like textual definition for specifying the structure of XML documents. Code generation then has to rely on XSLT-based model-to-code transformations.

In this paper, we propose a metamodel for WebML which is based on the Meta Object Facility (MOF). To establish such a metamodel a semi-automatic approach is provided that allows to generate MOF-based metamodels from DTDs. The metamodel for WebML accomplishes the following aims: First, it represents an initial step towards a transition to employing MDE techniques (e.g., model transformations or language extensions through profiles) within the WebML design methodology. Second, it represents an important step towards a common metamodel for Web modeling. Third, the provision of a MOF-based metamodel ensures interoperability with other MDE tools.

Categories and Subject Descriptors

D.2.10 [Software Engineering]: Design – methodologies, representation.

General Terms

Design, Standardization, Languages

Keywords

Web Modeling Language, Metamodel, DTD, Model Driven Web Engineering

1. INTRODUCTION

In the web engineering research field various modeling approaches have been proposed in the past 10 years, such as WebML [7], UWE [15], W2000 [2], OOHDM [29], OO-H [10], WSDM [9], and OOWS [27], aiming at counteracting a technology-driven and ad hoc development of web applications.

At the same time, model-driven engineering (MDE) [5] has received considerable attention and is well on its way to becoming a promising paradigm in software engineering. In MDE, models replace code as the primary artifacts in the software development process. MDE forces developers to focus on modeling the problem domain and not on programming one possible (platform-specific) solution. Thus, the abstraction from specific programming platforms by modeling at a platform-independent level and the definition of model transformations allow generating *several* platform-specific implementations.

While some of the above mentioned web modeling approaches already provide tools and techniques for modeling web applications in a platform-independent way, their code generation facilities, if existent, mostly support *one specific platform*, only, yielding *transformations from a platform-independent model directly to code*. For these reasons, although first proposals for a transition to the model-driven paradigm in web engineering have already been made, e.g., [18], [17], [32], [30], [19], existing web modeling approaches represent model-driven approaches in the sense of MDE to a limited extent, only.

Thus, the demand arises to bridge existing Web modeling methodologies with MDE. In this respect, metamodels represent an important prerequisite. In contrast to the MDE paradigm, however, most web modeling languages originally have been designed without using meta-modeling techniques, rather focused on notational aspects of the language. With no explicit metamodels available, however, one can not profit from MDE's advantages such as model transformations and a common format for model exchange (e.g., XMI [22]). The WebML [7] web modeling language is one example that does not yet rely on an explicit metamodel. Instead, it is implicitly defined within the

^{*} This work has been partly funded by the Austrian Federal Ministry for Education, Science, and Culture, and the European Social Fund (ESF) under grant 31.963/46-VII/9/2002.

[‡] This work has been partly funded by the Austrian Federal Ministry of Transport, Innovation and Technology (BMVIT) and FFG under grant FIT-IT-810806.

accompanying tool WebRatio in terms of a DTD [35], i.e., a grammar-like textual definition for specifying a structure for XML documents. In contrast to MOF's [21] expressivity, however, DTDs represent a rather restricted mechanism for describing languages. Moreover, the text-based representation of DTDs hampers on the one hand their readability and understandability for humans and on the other hand the language's extensibility. WebRatio first, internally represents models in XML [35], and second, uses XSLT [37] for code generation. Since XSLT, however, is not intended for heavy structural transformations, writing XSLT programs for code generation is difficult and error-prone. Concerning these problems, a metamodel-based approach allows expressing transformation rules in a more compact and readable way by using existing model transformation languages such as QVT [28] and ATL [14].

To make WebML MDE-capable, we propose a MOF-based metamodel for WebML. To establish such a metamodel, a semiautomatic approach [33] to generating MOF-based metamodels from DTD-based language definitions has been developed. The contributions of a metamodel for WebML are as follows: (1) Such a metamodel represents an important prerequisite and thus, an initial step towards a transition to employ model-driven engineering techniques (e.g., model transformations or language extensions through profiles) within the WebML design methodology. (2) Additionally, it is also an important step towards a common reference metamodel for Web modeling languages [15]. (3) The provision of a MOF-based metamodel ensures interoperability with other MDE tools. Moreover, our transformation approach enables the visualization of any DTDbased language in terms of MOF-based metamodels and thus, enhances the understandability of those languages.

The remainder of this paper is organized as follows. Section 2 presents the architecture of our metamodel generation framework, including on the one hand a set of transformation rules, heuristics, and recommended manual refactorings, and on the other hand an implementation within the *MetaModelGenerator* (MMG), which is based on the Eclipse Modeling Framework (EMF). In Section 3, we discuss the semi-automatically generated WebML metamodel. Section 4 gives an overview of related work. Finally, we outline conclusions and future work in Section 5.

2. FROM DTDs TO METAMODELS

Formal languages require precise definitions in terms of a metalanguage in order to be understandable by computers. In the past, various meta-languages have been employed for defining formal languages. Amongst them are EBNF [34] for describing the syntax of (programming) languages, DTD and XML Schema [36] for defining the structure of XML documents in terms of elements and attributes, and MOF, which represents the state-of-the-art for defining modeling languages. In Figure 1, we illustrate these relationships and our transformation framework [33] within the realms of the Object Management Group's (OMG) four-layer architecture [24].

According to [5], the relation between a model and its metamodel is also related to the relation between a program and the programming language in which it is written, defined by its grammar, or between an XML document and the defining XML schema or DTD. Hence, in OMG's four-layer architecture DTDs can be assigned to the same layer (M2) as metamodels and XML

documents can be assigned to the same layer (M1) as models. In particular, Figure 1 depicts the relationship between on the one hand languages (M2), e.g., specific DTDs such as the WebML DTD, general-purpose metamodels like UML, and domainspecific metamodels and on the other hand representations of the real world (M1), e.g., XML documents and (UML) models. The upper part of Figure 1 indicates the fact that languages themselves may be formally defined in terms of a meta-language (M3). A DTD must conform to the DTD-grammar described in EBNF and metamodels must conform to MOF. Correspondences (C) between language elements of the DTD-grammar and MOF can be used for transforming a particular DTD into a MOF-based metamodel. These generic correspondences are implemented as transformation rules and heuristics in the MetaModelGenerator (MMG), which takes a DTD as input and produces a corresponding MOF-based metamodel.

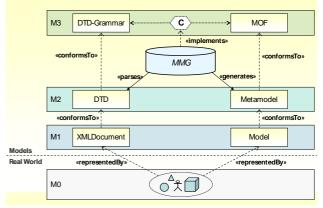


Figure 1: Language Layers and the MetaModelGenerator

2.1 MetaModelGenerator

Our transformation framework for generating metamodels from DTDs is based on a two-phase process. While in the first phase a preliminary metamodel can be automatically generated using a set of transformation rules and heuristics, in the second phase explicit user interaction is required in order to improve the semantics of the metamodel by certain refactoring actions, since DTDs offer less semantic expressiveness than MOF.

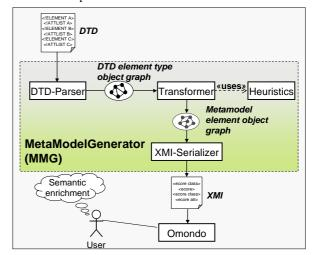


Figure 2: Architecture and Mode of Operation of the MMG

Figure 2 illustrates the DTD-to-MOF framework and implementation details of the MMG, which is based on the Eclipse Modeling Framework (EMF)² and on an open source DTD parser³. In a first step a specific DTD serves as input to the DTD parser, which parses the DTD and builds a Java object graph of DTD element types in memory. Then each element type in the object graph is visited and transformed according to the transformation rules and heuristics described in Section 2.3.1 and Section 2.3.2, respectively. Each transformation rule is implemented as a separate Java method which takes DTD element type objects as input and generates the objects for the corresponding metamodel elements. If a transformation rule uses a heuristic, then the corresponding method calls a helper method which implements the heuristic. As soon as the complete element object graph of the metamodel has been generated, the default XMI Serializer of EMF is activated in order to serialize the metamodel as an XMI file. This XMI file can be loaded into OMONDO⁴ - a graphical editor for Ecore-based metamodels, available as an Eclipse plug-in. In a last step, the metamodel should be refactored by a user according to the semantic enrichment rules explained in Section 2.3.3.

2.2 Concepts of DTDs and Metamodels

In the following, we will provide a brief introduction to the main concepts of DTD and MOF. Afterwards, we give an explanation of their correspondences and propose resulting transformation rules and heuristics. Since by the time of writing there is no standardized implementation of MOF 2.0 available, we are using *Ecore*, a slightly modified EMOF⁵ implementation in Java, which is provided by the EMF. Ecore's concepts essentially correspond to EMOF, which is sufficient in the context of this paper. The concepts of DTD and Ecore are given in terms of UML class diagrams (cf. Figure 3 and Figure 4). With respect to Figure 1, these two diagrams belong to M3 and represent the operands on which to define correspondences.

The UML class diagram given in Figure 3 presents the most important DTD concepts and has been designed based on previous work [13] and the DTD-grammar described in EBNF.

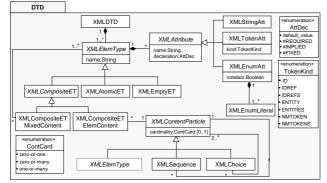


Figure 3: Overview of DTD language concepts

² http://www.eclipse.org/emf

³ http://www.wutka.com/dtdparser.html

⁴ http://www.omondo.de/

⁵ MOF consists of two parts, namely *essential MOF* (EMOF) and *complete MOF* (CMOF).

Element type declarations are first-class citizens in DTDs. Element types (XMLElemType) have a name and are specialized into XMLAtomicET (contains no other element types but character data), XMLEmptyET (no content is allowed), XMLAnyET (the content is not constrained - this declaration is not adequate for language definitions and is therefore missing in Figure 3), XMLCompositeETMixedContent (a mix of character data and child element types), and XMLCompositeETElemContent (consists of an XMLContentParticle). An XMLContentParticle is either an XMLSequence, an XMLChoice, or an XMLElemType). An XMLChoice or an XMLSequence can be enclosed in parentheses for grouping purposes and suffixed with a '?' (zero or one occurrences), '*' (zero or more occurrences), or '+' (one or more occurrences). For a single element type the cardinality can also be described by one of the three mentioned cardinality symbols. The absence of a particular symbol, however, denotes a cardinality of exactly one.

Attribute-list declarations declare one or multiple XMLAttributes (i.e., name-value pairs) for a single element type. Each XMLAttribute has a name, a data type, and a default declaration. The most commonly used data types for attributes are: CDATA (String), ID, IDREF (refers to one ID-typed element), IDREFS (refers to multiple ID-typed elements), and Enumeration. There are four possibilities for default declarations: #IMPLIED (zero or one), #REQUIRED (exactly one), #FIXED (the attribute value is constant and immutable), and Literal (the default value is a quoted string).

Figure 4, summarizes the most important concepts of Ecore.

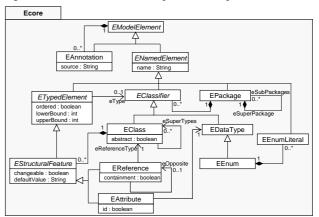


Figure 4: Overview of Ecore language concepts⁶

EClasses are the *first-class citizens* in Ecore-based metamodels. An *EClass* may have multiple *EReferences* and *EAttributes* for defining its properties as well as multiple *super classes*.

An *EAttribute* is part of a specific *EClass*. The data type of an attribute is either a simple data type or an enumeration, i.e., *EEnum*. Additionally, an attribute can have a lower and an upper bound multiplicity.

EReference is - analogous to *EAttribute* - part of a specific *EClass* and can have a lower and an upper bound multiplicity. In addition, an *EReference* refers to an *EClass* and optionally to an

⁶ Based on http://download.eclipse.org/tools/emf/2.2.0/javadoc/ org/eclipse/emf/ecore/package-summary.html#details

opposite EReference for expressing bi-directional relationships. Besides, a reference can be declared as a *containment reference*.

EPackages group *EClasses*, *EEnums*, as well as nested *EPackages*. Each element is directly owned by a package and each package can contain multiple model elements.

EDataTypes serve for defining the types of attributes. *String*, *Boolean*, *Integer*, and *Float* are part of Ecore's default data types set.

EEnum allows to model enumerations of literals and can be used as an attribute's data type. An *EEnum* owns an arbitrary amount of values, i.e., *EEnumLiterals*.

EAnnotations are used for describing additional information which cannot be presented directly in Ecore-based metamodels. Each model element can have multiple annotations and each annotation belongs to a specific model element.

2.3 DTD – Metamodel Correspondences

In the following we give a brief overview of our transformation framework consisting of a set of transformation rules (cf. Section 2.3.1), heuristics (cf. Section 2.3.2), and manual refactorings (cf. Section 2.3.3) and refer the interested reader to [33] for a more elaborate discussion.

2.3.1 Transformation Rules

We designed transformation rules and sub rules, first, for transforming element types of DTDs and second, for transforming their attributes. Some of them are supported by heuristics (cf. Section 2.3.2) which lead to improved readability and higher quality of the metamodel but require some user validation (cf. Section 2.3.3). Table 1 summarizes the proposed transformation rules.

Rule 1 – *DTD::XMLElemType_2_Ecore::EClass.* For each *XMLElemType* an *EClass* is created and the name of the *EClass* is set to the element type name. Depending on the particular subclass of *XMLElemType* additional metamodel elements have to be created in the transformation process (cf. Table 1).

Rule 1.1 - DTD::XMLContentParticle.cardinality_2_Ecore:: EReference.multiplicity. Each XMLContentParticle may have a certain cardinality, which is represented in metamodels through multiplicity (lower/upper bound) of the reference end.

Rule 2 – *DTD::XMLAttribute_2_ECore::EAttribute.* For each *XMLAttribute* an *EAttribute* is created, which is attached to the *EClass* representing the *XMLElemType*, which in turn owns the *XMLAttribute.* The name of the *EAttribute* is set to the name of the *XMLAttribute.* The *data type* of *XMLAttribute* is one of the following: {*CDATA, ID, IDREF, IDREFS, Enumeration*} with each requiring an appropriate transformation (cf. Table 1).

Rule 2.1 – *DTD::XMLAttribute.cardinality_2_Ecore:: EAttribute.multiplicity.* Attributes in both, DTDs and metamodels have a certain kind of cardinality. In DTDs, the cardinality of an *XMLAttribute* is determined on the one hand by the differentiation between *single-valued* (e.g., *ID, CDATA*, and *IDREF*) and *multi-valued* (e.g., *IDREFS*) and on the other hand by the *XMLAttribute* declaration (#REQUIRED, #IMPLIED, #FIXED, and default value). Table 1 illustrates how *XMLAttribute* cardinalities are transformed into *EAttribute* multiplicities.

Table 1: Transformation	rules	between	DTD	and Eco	re
--------------------------------	-------	---------	-----	---------	----

	Rule DTD Concept		Ecore Concept		
	R 1 XMLElementType (ET)		EClass		
		XMLElementType. name		EClass.name	
	(1)	XMLEmptyET		no additional elements	
adv	(2)	XMLAtomicET		EAttribute for PCDATA	
	(3)	XMLCompositeET ElemContent		Containment References	
XML Element Type	(4)	XMLCompositeET MixedContent		Containment References, EAttribute for PCDATA	
ML Ele	(5)	XMLSequence, XMLChoice		EClasses annotated with «SEQ» and «ALT», resp.	
X	R1.1 XMLContentParticle.cardinality		icle.cardinality	EReference.multiplicity	
	(1)	Zero-or-one (?)		01	
	(2)	Zero-or-more (*)		0*	
	(3)One-or-more (+)(4)Default, no symbol			1*	
			1		
	R2	XMLAttribute		EAttribute	
		XMLAttribute.name		EAttribute.name	
	(1)	CDATA		String	
	(2)	ID		String, Attr. id set true	
	(3)	IDREF		String or Heuristic 1	
(4) IDREFS			String or Heuristic 1		
	(5) XMLEnum XMLEnumLiter			EEnum or <i>Heuristic 2</i>	
ibute			ral	EEnumLiteral	
Attr	R2.1	XMLAttribute.cardinality		EAttribute.multiplicity	
XML Attribute	(1)	Default value	Single-valued	1 (defaultValue)	
			Multi-valued	1* (defaultValue)	
	(2)	#FIXED	Single-valued	1 (dV, unchangeable)	
			Multi-valued	1* (dV, unchangeable)	
	(3)	#REQUIRED	Single-valued	1	
	(3)		Multi-valued	1*	
	(4)	#IMPLIED	Single-valued	01	
			Multi-valued	0*	

2.3.2 Heuristics

The effectiveness of the proposed heuristics is strongly correlated with the quality of the DTDs' design. For example, the heuristics operate more effectively if naming conventions, e.g., for IDREFs, are used or the content of the DTD is split up into several external DTDs, which group related element types. The proposed heuristics are deployed to exploit the following semantically rich language constructs of Ecore, namely (1) *typed references*, (2) *data types*, and (3) *packages* as a grouping mechanism. The heuristics of our framework are described in the following and summarized in Table 2.

Heuristic 1 - IDREF(S) Resolution. A DTD does not restrict which element types can be referenced from an attribute of type IDREF or IDREFS. Thus, it is possible to reference any element having an ID attribute in an XML document from any IDREF or IDREFS attribute. Due to this peculiarity of DTDs, it is neither possible to determine if *certain* element types may be referenced,

only, nor which element type(s) may be referenced based on the information given in the DTD. Sometimes, however, it is possible to find the referenced element types relying on naming conventions of element types and attributes. Note, that the user still must validate the generated references in order to detect random name-matches, which means that a referenced class does not correspond to the intended referenced element.

Heuristic 2 - Boolean Identification. DTDs do not allow to specify XML attributes of type *Boolean* explicitly. Instead, an element's attribute can be of type *Enumeration* with two literals, e.g., *true* and *false*. In this case *Rule 2* produces an *EEnumeration* with two literals, namely *true* and *false*. For this special case, however, an attribute of type *Boolean* is semantically richer and more compact. *Heuristic 2* recognizes such optimization possibilities and generates an attribute of type *Boolean*.

Heuristic 3 - Grouping Mechanism. In DTDs, there is no mechanism for grouping related element declarations. In metamodels on the contrary, packages are the intended grouping mechanism. This feature allows hierarchically structured metamodels, which are more readable and better understandable than flattened metamodels. In DTDs, the grouping mechanism can be simulated by defining *external DTDs* and referencing these from within a so called *root DTD*. A root DTD is equivalent to a *root package* in a metamodel and external DTDs are equivalent to *subpackages* of the root package.

Table 2: Heuristics

Heuristic	DTD Concept	Ecore Concept	
H1	If (XMLTokenAtt.kind == IDREF) && (XMLElemType.name == XMLAttribute.name)	1) EReference from EAttribute with type IDREF to EClass 2) annotate with «IDREF(S)»	
H2	<i>If XMLEnumAtt is one of</i> { <i>true, false</i> }, { <i>1, 0</i> }, { <i>on, off</i> }, { <i>yes, no</i> }	EAttribute.type is Boolean	
НЗ	If DTD imports external DTDs	EPackages of the external DTDs are nested within the root DTD EPackage	

2.3.3 Semantic enrichment of generated metamodels The last step towards a MOF-based metamodel requires user interaction for semantic enrichment as well as validation of the automatically produced metamodel. Such user interactions are strongly recommended because DTDs are poorer in semantics than MOF-based metamodels, which is due to a limited set of concepts. The most important semantic enrichment tasks require domain knowledge and concern the following problems of DTDs:

(1) DTDs provide no explicit concepts to express *inheritance*. Thus, the user has to manually refactor the generated metamodels in order to achieve inheritance relationships, e.g., by introducing new (abstract) classes and reduce redundant definitions of attributes and references, leading to an improved structure and higher readability.

(2) DTDs have a limited set of data types that can not be extended (e.g., to support *Integer* or *Boolean* data types). Thus, the user has to check all attributes of the generated metamodel, if any of them should be of type *Integer* or another special type.

(3) Some IDREF(S) may be automatically resolved according to *Heuristic 1*. Due to the possibility of random name matches, however, the user has to validate if the resolution of the

IDREF(S) is correct or if another class should be referenced. Furthermore, the framework currently marks all IDREF(S) attributes that could not be resolved by naming conventions. Thus, the user has to refactor all attributes which are marked with the annotation (IDREF(S)) must be resolved manually». Knowledge of the problem domain is required to create the corresponding references to the intended classes.

(4) It is not possible to describe *bi-directional associations* in DTDs using the inherent mechanisms (i.e., IDREF(S)). In contrast, metamodels use bi-directional associations as a central modeling concept. In particular, in Ecore two uni-directional references are connectable through the *eOpposite* attribute of class *EReference* to represent bi-directional associations. DTDs lack this information which requires the user to manually connect two uni-directional references resulting from IDREF(S) attributes and mark them as bi-directional associations.

3. A METAMODEL FOR WebML

In the following we present an Ecore-based metamodel for WebML. We first give an overview on the package structure (cf. Section 3.1) and then describe some of the packages in more detail⁷ (cf. Section 3.2 - 3.5). Concluding this section, we point out problematic parts of the WebML DTD, with respect to an unambiguous language definition due to DTD's weaker semantic expressiveness, and discuss the solutions to those problems within the WebML metamodel (cf. Section 3.6).

3.1 Overview

The WebML language definition consists of several DTDs with *WebML.dtd* being the root DTD that imports the others. In the following we focus on the main language concepts that have been introduced in [7] and that are defined within *Structure.dtd* and *Navigation.dtd*. Other tool-related DTDs that specify the mapping to a relational database and the graphical illustration of WebML elements within the editor are not regarded in this paper.

Figure 5 presents a high-level view of the semi-automatically generated WebML metamodel, i.e., its packages and their interrelationships.

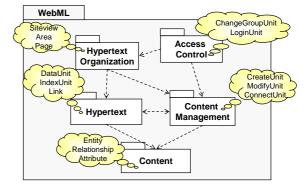


Figure 5: WebML Packages View

While *Structure.dtd* corresponds to the *Content* package in Figure 5, we have reorganized the concepts from *Navigation.dtd* into four packages, namely *Hypertext*, *ContentManagement*,

⁷ The complete metamodel is available at http://big.tuwien.ac.at/ projects/webml/. For an in-depth description of each modeling concept we refer the reader to [7].

HypertextOrganization, and *AccessControl*. Concepts from the *Content* package are used for modeling the content level of a web application. The other packages contain modeling concepts for the hypertext level. Some concepts from the *HypertextOrganization* package, e.g., *Page*, can also be found at the presentation level. The integration of a *Presentation* package, however, is subject to future work, since WebML provides design support for the presentation level within the WebRatio tool, only, and these mechanisms have not been defined in [7] as being part of the language.

3.2 Content Package

The *Content* package (cf. Figure 6) contains modeling concepts that allow to model the content layer of a web application, which regards the specification of the data used by the application.

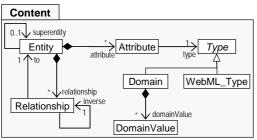


Figure 6: Content Package

Since WebML's data model is based on the ER [8] model, it supports ER modeling concepts: An *Entity type* represents a description of common features, i.e., *Attributes*, of a set of objects. Note, that unlike UML class diagrams, ER diagrams model structural features, only. *Attributes* can have a *Type*, e.g., String, Integer, Float, Date, Time, and Boolean. An enumeration type is represented by the *Domain* and *DomainValue* class, respectively. *Entity types* that are associated with each other are connected by *Relationships*.

3.3 Hypertext Package

The *Hypertext* Package (cf. Figure 8) summarizes *ContentUnits*, used, for example, to display information from the content layer

in a certain way, which may be connected by *Links*. The hypertext layer represents a view on the content layer of a Web application, only, and thus, the *Hypertext* Package reuses concepts from the *Content* Package, namely, *Entity*, *Relationship*, and *Attribute*. In order to handle the large amount of different kinds of *ContentUnits* and to reduce redundant feature definitions we introduced a generalization hierarchy, which includes the additional abstract classes *ContentUnit*, *DisplayUnit*, and *SortableUnit*. The abstract class *LinkableElement* has been introduced in order to cope with language concepts of other packages, e.g., *ContentManagement::ContentManagementUnit*, that can also be connected by links (cf. Section 3.6.4).

3.4 ContentManagement Package

The *ContentManagement* package contains modeling concepts that allow the modification of data from the content layer. Similar to the generalization hierarchy in the *Hypertext* package, we also introduce additional abstract classes in the *ContentManagement* package (cf. Figure 7), i.e., *OperationUnit, ContentManagementUnit, EntityManagementUnit*, and *RelationshipManagementUnit*.

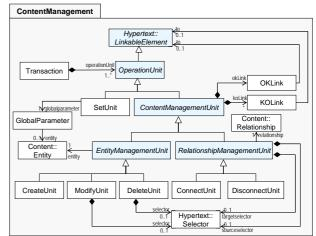


Figure 7: ContentManagement Package

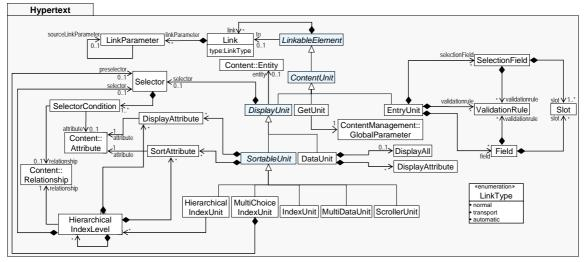


Figure 8: Hypertext Package

Since the specific *ContentManagementUnits* are able to create, modify, and delete *Entities* as well as establish or delete *Relationships* between *Entities* from the content layer, the *ContentManagement* package reuses concepts from the *Content* Package, namely *Entity* and *Relationship*.

3.5 HypertextOrganization Package

The *Page*, *Area*, and *SiteView* modeling concepts are used to organize and structure information, e.g., *Hypertext::ContentUnits*, as well as operations on data from the content level, e.g., *ContentManagement::OperationUnits*. They are grouped within the *HypertextOrganization* package (cf. Figure 9).

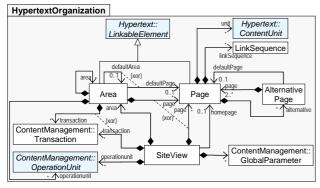


Figure 9: HypertextOrganization Package⁸

The *HypertextOrganization* package builds on the *Hypertext* package and the *ContentManagement* package. The abstract classes introduced in the *Hypertext* and *ContentManagement* packages allow to more precisely define what kind of units can be part of a *Page*, an *Area*, and a *SiteView* (cf. Section 3.6.5).

3.6 WebML DTD vs. WebML Metamodel

As already mentioned, DTDs lack expressivity when compared to metamodels. While metamodels provide a mechanism to constrain the instance layer, e.g., with OCL [23], such constraints have to be implemented within the respective modeling tool in case of a DTD-based language. In the following, we provide concrete examples of such limitations, which we identified in the refactoring process of the WebML metamodel, and we propose appropriate solutions.

3.6.1 Awkward Cardinalities

As already explained in Section 2.2, DTDs offer a restricted mechanism to specify cardinalities, i.e., there are no language concepts for defining cardinalities having a lower bound greater than one and for defining cardinalities having an upper bound other than '1' or '*'. For example, the definition of the *AlternativePage* modeling concept requires the *AlternativePage* to have at least two *sub-pages*. This is expressed in the WebML DTD as follows:

<!ELEMENT AlternativePage (Page, Page+)>

Yet, this definition might be misleading. One possible interpretation is that the first *XMLContentParticle* represents a special page, e.g., a default page. Another possible, i.e., the correct, interpretation, however, is that the first and the second

XMLContentParticle together represent one set of *Pages*, i.e., one containment reference, but with special restrictions on their cardinalities, i.e., 2..*. In metamodels, this constraint can be expressed unambiguously, which is shown by the *AlternativePage.page* reference in Figure 9.

3.6.2 Missing role concept

In DTDs, it is not possible to express that an element type can be deployed in different contexts, i.e., a role concept such as in UML is missing. As an example, the *MultiChoiceIndexUnit* may have two *Selectors*, with one being used in the role of a *preselector*. In the WebML DTD, this is expressed as follows:

<!ELEMENT MultiChoiceIndexUnit (Preselector?,

Selector?,...)>
<!ELEMENT Selector(SelectorCondition+)>

<!ELEMENT Preselector(SelectorCondition+)>
<!ELEMENT Preselector(SelectorCondition+)>

Since the Preselector element type declaration is identical to the Selector element type declaration, one can conclude that the Preselector element type represents the same concept as the Selector but used in a special context. In contrast, in metamodels this context information can be incorporated by reference names. Therefore, the WebML metamodel only contains the Selector which is referenced as a preselector by the class. MultiChoiceIndexUnit (cf. Figure 8). A similar example can be found in the ContentManagement package, where a Selector can act as sourceselector or targetselector for RelationshipManagementUnits (cf. Figure 7).

3.6.3 Missing XOR constraints

DTDs do not provide a mechanism to express xor-constraints for attributes, which is frequently required for IDREF(S) attributes. The only way to define such constraints in DTDs is setting the cardinality of the attributes as *#IMPLIED* which means *zero-or-one*. However, this declaration does not ensure the intended constraint (i.e., the interrelationship between the attributes), because all attributes or none of the attributes could still occur at the same time at the instance layer. Consider the following example from the WebML DTD: An *Area* can have either a *defaultArea* or a *defaultPage*, but not both at the same time. <!!ELEMENT Area (...)>

<!ATTLIST Area ... defaultPage IDREF #IMPLIED defaultArea IDREF #IMPLIED

```
...>
```

The attribute list declaration is not able to ensure this constraint at the instance layer. In metamodels, however, such a constraint can be ensured by xor-constraints expressed in OCL between the attributes as well as between the references resulting from IDREF(S) resolutions. Within the corresponding metamodel (cf. Figure 9) an xor-constraint between the references *defaultPage* and *defaultArea* has to be introduced to ensure that only one of the two references occurs at the instance layer.

3.6.4 Unknown Referenced Element Types

As already mentioned, it is not possible to identify which element type(s) may be referenced from an IDREF-typed attribute based on the information given in the DTD. This peculiarity of DTDs is particularly problematic, if several element types can be referenced. These types potentially have a common supertype, which, however, cannot be specified in the DTD. For example, the IDREF-typed attribute *to* of the *Link* element type declaration

⁸ Please note, that for readability purposes the OCL xorconstraints are illustrated in UML syntax.

does not restrict the referenced elements to those that the designer originally intended to reference.

<!ELEMENT Link (...)> <!ATTLIST Link

```
to IDREF #REQUIRED
type (normal|automatic|transport) `normal'
```

In WebML, three disjoint *Link* types are available, i.e., *normal Link*, *automatic Link*, and *transport Link*. Besides the *Link* concept, there are also the *OKLink* and *KOLink* modeling concepts from the *ContentManagement* package, which are specifically used to define links from *ContentManagementUnits*. Furthermore, besides *ContentUnits* and *OperationUnits*, there are other linkable elements in the *HypertextOrganization* package, namely *Page* and *Area*. Consequently, there are multiple *sourceElement_link_targetElement* tuples of which some are allowed in WebML, only (cf. Table 3).

| From\To | Content
Unit | Operation
Unit | Page | Area |
|-------------------|----------------------------------|-----------------------|-----------------------|-----------------------|
| Content
Unit | normal
automatic
transport | normal
transport | x | x |
| Operation
Unit | transport
OK
KO | transport
OK
KO | transport
OK
KO | transport
OK
KO |
| Page | x | normal
transport | normal
transport | Normal |

Table 3: Linking Possibilities in WebML

These *sourceElement–link–targetElement* tuples, however, are not restricted to the allowed ones in the WebML DTD. Instead these constraints are ensured implicitly within the tool support. Aiming at a precise definition of *sourceElement–link–targetElement* tuples in the WebML metamodel, we introduce the *LinkableElement* concept (cf. Figure 8), which acts as a super class for all possible *sources* and *targets*. In addition, we have to define appropriate OCL constraints to restrict the *sourceElement–link–targetElement* tuples to those that are allowed in WebML (cf. Table 3) and that are not yet captured by the metamodel.

3.6.5 Missing inheritance mechanism

DTDs provide no concepts for specifying inheritance relationships. In the WebML DTD, *Pages* contain different kinds of *ContentUnits*.

- <!ELEMENT Page (ContentUnits,...) >
- <!ELEMENT ContentUnits ANY>

The problem of the missing inheritance mechanism in DTDs often results in the definition of *Any element types* for allowing the containment of certain element types. Still, the *Any element type* does not restrict which element types are allowed, i.e., only *ContentUnits*, and which are not allowed at the instance layer. Again, these constraints must be ensured by the tool.

In the metamodel, we therefore introduce an abstract class *ContentUnit* (cf. Figure 8), which ensures that *Pages* from the *HypertextOrganization* package contain subclasses of *ContentUnit*, only. A similar example can be found in the *ContentManagement* package (cf Figure 7), where the *OperationUnit* is introduced as an abstract class, which ensures

that *Areas* and *Siteviews* from the *HypertextOrganization* package contain subclasses of *OperationUnit*, only.

4. RELATED WORK

With respect to our approach of defining a MOF-based metamodel for WebML we distinguish between two kinds of related work: first, related work concerning our primary *goal* to design a metamodel for WebML, i.e., metamodels of other web modeling languages, and second, related work concerning our *methodology* in designing a metamodel for WebML, i.e., transformation of DTDs to MOF-based metamodels.

Metamodels in Web Engineering Methodologies. To the best of our knowledge, three web modeling approaches [2], [15], [19] are currently defined on top of a metamodel.

W2000 [2], a successor of HDM [11], originally has been defined as an extension to UML. In [3], the metamodel approach (i.e., the provision of a metamodel based on MOF 1.4 [20]) has been motivated and adopted as a necessity for providing tool support for an evolving language definition.

The metamodel of UWE [15] has been designed as a conservative extension to the UML 1.4 metamodel [26], and thus is implicitly based on MOF 1.4. It is intended as a step towards a future *common metamodel for the Web application domain*, which will support the concepts of all Web design methodologies. Similar to [2], a language definition already existed as UML Profile.

Muller et al. [19] present a model-driven design and development approach with the Netsilon tool. The tool is based on a metamodel specified with MOF 1.4 and the Xion action language. The decision for a metamodel-based approach has been motivated by the fact that in the web application domain the semantic distance between existing modeling elements (e.g., of UML) and newly defined modeling elements is becoming too large.

Our work is complementary to [2], [15], in that we propose a metamodel for another prominent web design methodology, i.e., WebML, and thus make a further step towards a common metamodel for the web application domain [15]. But even more important to us is that, by proposing a metamodel for WebML we enable the transition to model-driven engineering techniques within the WebML design methodology. Our approach to design the metamodel is different from others, in that we generated the WebML metamodel semi-automatically, instead of manually deriving it from an existing language definition. Besides, the resulting WebML metamodel is based on Ecore and thus, basically corresponds to MOF 2.0, while the metamodels of [2], [15], [19] are based on MOF 1.4.

Transforming DTDs to metamodels. There already exist several approaches for transformation from the model technical space to the XML technical space and vice versa. In [33], we present an elaborate overview of existing approaches. Basically, approaches related to our work provide mappings between the XML technical space, relying on DTDs or XML Schema, and the model technical space, relying on UML (Profiles), but also on ORM and ER. Only some of them provide tool-based transformation support. To the best of our knowledge, there is no approach mapping between concepts of DTD and concepts of MOF. In doing so, our work differs from the existing approaches in that we support *intra-layer* correspondences (M3) and transformations (M2) (cf. Figure 1), while existing approaches usually define *cross-layer*

correspondences (from M3 to M2) and transformations (from M2 to M1). With intra-layer mappings, one is able to derive intralayer mappings at lower layers of the architecture. Deriving mappings at M2 from mappings at M3 allows performing transformations at M1, i.e., transformations of XML documents to UML models (cf. future work in Section 5). Cross-layer transformation approaches, however, are limited to transforming XML documents into *object models*, which have to conform to a UML model. Therefore, while in our approach we are still able to rely on *linguistic instantiations* between layers, cross-layer transformation approaches have to rely on *ontological instantiations* at M1 [1].

5. CONCLUSION AND FUTURE WORK

In this work we have proposed a MOF-based metamodel for WebML which has been generated semi-automatically from an existing DTD-based language definition. Our approach for the generation of MOF-based metamodels from DTDs relies on a set of generic transformation rules, heuristics, and user interactions to manually improve the automatically generated metamodels. Since there is no implementation of MOF 2.0, we have built our transformation framework, the *MetaModelGenerator*, on the EMF. Thus, the WebML metamodel now is available as an Ecorebased metamodel. With the provision of such a metamodel, the WebML design methodology is now ready to move on to a model-driven web development approach. At the same time, another step towards a common web modeling metamodel [15] has been made.

Concerning future work, we particularly strive for first, the refinement of the proposed metamodel and second, its extension with concepts from the aspect-oriented software development (AOSD) paradigm for providing modeling the *customization aspect* of ubiquitous web applications.

A common metamodel for Web modeling. In a first step, we plan to incorporate recent concepts of WebML (i.e., concepts which are partly supported in WebRatio, but not defined in the WebML DTD) for modeling context-aware [6] and service-enabled web applications [16]. According to [15], we plan to investigate other existing web modeling approaches in order to integrate their concepts within a common Web modeling metamodel. Instead of integrating the concepts of different methodologies in a common metamodel, another interesting approach would be to integrate them at an even higher level, i.e., in a domain ontology, while making use of our ongoing research approach *ModelCVS* [12].

aspectUWA - Modeling Customization in Ubiquitous Web Applications. Modeling of customization in ubiquitous web applications (UWA) is a complex task, affecting all levels of a UWA, i.e., the content, the hypertext, and the presentation. Hence, customization represents a crosscutting concern. The aspect of customization, however, can not be properly captured by current Web modeling approaches. In fact, it is often intermingled with the core Web application. We propose to use aspect-orientation as driving paradigm for capturing customization of UWAs at the modeling level [31]. In particular, we plan the extension of an existing Web modeling language (e.g., a refined version of the WebML metamodel) with concepts from the aspect-orientation paradigm. In [4], *adaptivity* has already been identified as a crosscutting concern in Web applications, i.e., UWE has been extended with aspect-oriented techniques allowing customization at the hypertext level, only. Besides these two main directions, further work concerns three disjoint *extensions to our transformation framework*. First, the

transformation framework needs further testing within other case studies and refinements of transformation rules and heuristics. Second, a comparison of our currently Java-based MetaModelGenerator with a model-driven transformation approach represents another interesting future research direction. In particular, the proposed DTD metamodel can be reused for describing the DTD-to-MOF transformation rules and heuristics as ATL transformations. In this respect, one does not only generate metamodels from DTDs in order to enable MDE, but just in doing so, applies MDE techniques. And third, one could perform transformations at M1 level, i.e., transformations of XML documents, which conform to a DTD, into models, which again conform to a corresponding metamodel, by deriving transformation rules from the existing mappings at higher layers. Therefore, the MetaModelGenerator should be capable of producing a ModelGenerator (MG) for a given DTD. With this approach, we would be able to transform existing WebML models, represented as XML documents, into models that conform to our MOF-based WebML metamodel. Thus, existing WebML projects can be migrated to the model technical space.

6. ACKNOWLEDGMENTS

We thank Maristella Matera for supporting us with her very valuable insight into the WebML language and www.webratio.org for allowing us to publish parts of WebML's DTD language definition.

7. REFERENCES

- C. Atkinson, T. Kühne: Model-Driven Development: A Metamodeling Foundation. *IEEE Software*, 20(5), September 2003.
- [2] L. Baresi, S. Colazzo, L. Mainetti, and S. Morasca. W2000: A Modeling Notation for Complex Web Applications. In E. Mendes and N. Mosley (eds.) Web Engineering: Theory and Practice of Metrics and Measurement for Web Development. Springer, ISBN: 3-540-28196-7, 2006.
- [3] L. Baresi, F. Garzotto, and M. Maritati. W2000 as a MOF Metamodel. In Proc. of the 6th World Multiconference on Systemics, Cybernetics and Informatics - Web Engineering track. Orlando, USA, July 2002.
- [4] H. Baumeister, A. Knapp, N. Koch, G. Zhang. Modelling Adaptivity with Aspects. In *Proc. of the 5th Int. Conf. on Web Engineering (ICWE05)*, LNCS 3579, Sidney, Australia, July 2005.
- [5] J. Bézivin. On the Unification Power of Models. *Journal on Software and Systems Modeling*, 4(2), May 2005.
- [6] S. Ceri, F. Daniel, M. Matera, F. Facca. Model-driven Development of Context-Aware Web Applications. To appear in ACM Transactions on Internet Technology (ACM TOIT), 7(2), May 2007.
- [7] S. Ceri, P. Fraternali, A. Bongio, M. Brambilla, S. Comai, M. Matera. *Designing Data-Intensive Web Applications*. Morgan-Kaufmann, 2003.

- [8] P. P. Chen. The Entity-Relationship Model Toward a Unified View of Data. ACM TODS, 1(1), March 1976.
- [9] O. De Troyer, S. Casteleyn, P. Plessers: Using ORM to Model Web Systems, In On the Move to Meaningful Internet Systems 2005: OTM 2005 Workshops, International Workshop on Object-Role Modeling (ORM'05), Agia Napa, Cyprus, October-November 2005.
- [10] I. Garrigós, S. Casteleyn, J. Gómez. A Structured Approach to Personalize Websites using the OO-H Personalization Framework in Web Technologies Research and Development. In Proc. of the 7th Asia-Pacific Web Conference (APWeb 2005), Shangai, China, March-April 2005.
- [11] F. Garzotto, P. Paolini, D. Schwabe, HDM A Model-Based Approach to Hypertext Application Design, *TOIS* 11(1), January 1993.
- [12] G. Kappel, E. Kapsammer, H. Kargl, G. Kramler, T. Reiter, W. Retschitzegger, W. Schwinger, M. Wimmer. On Models and Ontologies - A Layered Approach for Model-based Tool Integration. *Modellierung 2006*, Innsbruck, Austria, March 2006.
- [13] G. Kappel, E. Kapsammer, W. Retschitzegger. Integrating XML and Relational Database Systems. *World Wide Web Journal (WWWJ)*, 7(4), December 2004.
- [14] F. Jouault, I. Kurtev Transforming Models with ATL: Proceedings of the Model Transformations. In Proc. of the Model Transformations in Practice Workshop at MoDELS, Montego Bay, Jamaica, October 2005.
- [15] N. Koch, A. Kraus. Towards a Common Metamodel for the Development of Web Applications. In Proc. of the 3rd International Conference on Web Engineering (ICWE 2003), July 2003.
- [16] I. Manolescu, M. Brambilla, S. Ceri, S. Comai, P. Fraternali. Model-Driven Design and Deployment of Service-Enabled Web Applications. ACM Transactions on Internet Technology (ACM TOIT), 5(3), August 2005.
- [17] S. Meliá, J. Gomez. Applying Transformations to Model Driven Development of Web applications. Ist International Workshop on Best Practices of UML (ER, 2005) Klagenfurt, Austria, October 2005.
- [18] S. Meliá, A. Kraus, N. Koch. MDA Transformations Applied to Web Application Development. In Proc. of the 5th International Conference on Web Engineering (ICWE 2005), Sydney, Australia, July 2005.
- [19] P.-A. Muller, P. Studer, F. Fondement, J. Bézivin. Platform independent Web application modeling and development with Netsilon. *Software & System Modeling*, 4(4), Nov. 2005
- [20] Object Management Group (OMG). Meta Object Facility (MOF) Specification Version 1.4. http://www.omg.org/docs/formal/02-04-03.pdf, April 2002.
- [21] Object Management Group (OMG). Meta Object Facility (MOF) 2.0 Core Specification Version 2.0. http://www.omg.org/docs/ptc/04-10-15.pdf, October 2004.
- [22] Object Management Group (OMG), MOF 2.0/XMI Mapping Specification, v2.1, http://www.omg.org/docs/formal/05-09-01.pdf, September 2005.

- [23] Object Management Group (OMG), OCL Specification Version 2.0, http://www.omg.org/docs/ptc/05-06-06.pdf, June 2005.
- [24] Object Management Group (OMG). UML Specification: Infrastructure Version 2.0. http://www.omg.org/docs/ptc/04-10-14.pdf, October 2004.
- [25] Object Management Group (OMG). UML Specification: Superstructure Version 2.0. http://www.omg.org/docs/formal/05-07-04.pdf, August 2005.
- [26] Object Management Group (OMG). UML Specification Version 1.4. http://www.omg.org/docs/formal/01-09-67.pdf, September 2001.
- [27] O. Pastor, J.Fons, V. Pelechano, S. Abrahao. Conceptual Modelling of Web Applications: The OOWS Approach. In E. Mendes and N. Mosley (eds.) Web Engineering: Theory and Practice of Metrics and Measurement for Web Development. Springer, ISBN: 3-540-28196-7, 2006.
- [28] QVT-Merge Group. Revised submission for MOF 2.1 Query/View/Transformation. http://www.omg.org/docs/ad/05-07-01.pdf, 2005.
- [29] G. Rossi, D. Schwabe. Model-Based Web Application Development. In E. Mendes and N. Mosley (eds.) Web Engineering: Theory and Practice of Metrics and Measurement for Web Development. Springer, ISBN: 3-540-28196-7, 2006.
- [30] H. A. Schmid, Oliver Donnerhak. The PIM to Servlet-Based PSM Transformation with OOHDMDA. In Proc. of the Workshop on Model-driven Web Engineering (MDWE2005), Sydney, Australia, July 2005.
- [31] A. Schauerhuber, aspectUWA: Applying Aspect-Orientation to the Model-Driven Development of Ubiquitous Web Applications, *Student Extravaganza: Spring School, AOSD'06*, Bonn, Germany, Available at: http://wit.tuwien.ac.at/people/schauerhuber/, 2006.
- [32] P. Valderas, J. Fons, V. Pechelano. Transforming Web Requirements into Navigational Models: An MDA Based Approach. In Proc. of the 24th International Conference on Conceptual Modeling, Klagenfurt, Austria, October, 2005.
- [33] M. Wimmer, A. Schauerhuber, E. Kapsammer. From Document Type Definitions to Metamodels – The WebML Case Study. Technical Report, Vienna University of Technology, Available at http://big.tuwien.ac.at/ projects/webml/, March 2006.
- [34] N. Wirth. What can we do about the unnecessary diversity of notation for syntactic definitions? *CACM*, 20 (11), November 1977, pp. 822-823.
- [35] World Wide Web Consortium (W3C). Extensible Markup Language (XML) 1.1 Specification. http://www.w3.org/TR/xml11/, April 2004.
- [36] World Wide Web Consortium (W3C). XML Schema Part 0: Primer Second Edition. http://www.w3.org/TR/XML Schema-0/, October 2004.
- [37] World Wide Web Consortium (W3C). XSL Transformations (XSLT) Version 1.0. http://www.w3.org/TR/xslt, November 1999.